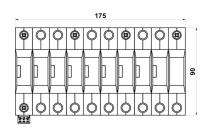
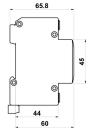




HLSA7-850/3+1 S

- Lightning impulse current and surge arresters type T1+T2 ensure the equipotential bonding, eliminate the effects of lightning current and reduce switching, induced and residual overvoltage in single-phase and three-phase power supply systems.
- Suitable for objects and halls without the incidence of persons and indoor equipment.
- Installed at the boundaries of LPZ 0 LPZ 1 and higher zones, closest to where overhead line enters the building i.e. in the main distribution boards.





- The products consist of varistors with big discharge ability.
- Configurations 1+1 and 3+1 are additionally combined with a gas discharge tube which ensures zero leakage current through the PE conductor.
- If the product contains two PE (or PEN) terminals, it must not be used as a PE (PEN) bridge.
- S indication specifies a version with remote monitoring.

Туре		HLSA7-850/3+1 S
Test class according to EN 61643-11:2012 (IEC 61643-11:2011)		T1, T2
System		TN-S, TT
Number of poles		4
Rated operating AC voltage	U _N	720 V
Maximum continuous operating voltage AC	Uc	850 V
Maximum discharge current (8/20)	I _{max}	50 kA
Impulse discharge current for class I test (10/350) L/N	l _{imp}	7 kA
Charge (L/N)	Q	3.5 As
Specific energy for class I test (L/N)	W/R	12.25 kJ/Ω
Impulse discharge current for class I test (10/350) N/PE	l _{imp}	50 kA
Charge (N/PE)	Q	25 As
Specific energy for class I test (N/PE)	W/R	625 kJ/Ω
Total discharge current (10/350) L1+L2+L3+N->PE	I _{Total}	28 kA
Total discharge current (8/20) L1+L2+L3+N->PE	I _{Total}	100 kA
Nominal discharge current for class II test (8/20) L/N	l _n	25 kA
Nominal discharge current for class II test (8/20) N/PE	l _n	50 kA
Open circuit voltage of the combination wave generator	U _{oc}	6 kV
Voltage protection level at In (L/N)	Up	< 3.3 kV
Voltage protection level at I _n (N/PE)	U _p	< 1.3 kV
Temporary overvoltage test (TOV) for $t_T = 5 \text{ s} (L/N)$	U _T	1 045 V
Temporary overvoltage test (TOV) for $t_T = 120 \text{ min } (L/N)$	U _T	1 372 V
Temporary overvoltage test (TOV) for $t_T = 0.2 \text{ s}$ (N/PE)	U _T	1 200 V
Response time (L/N)	t _A	< 25 ns
Response time (N/PE)	t _A	< 100 ns
Maximal back-up fuse		160 A gL/gG
Residual current	I _{PE}	≤ 5 μA
Follow current interrupt rating (N/PE)	l _{fi}	0.1 kA _{rms}
Short-circuit current rating at maximum back-up fuse	I _{SCCR}	60 kA _{rms}



Туре		HLSA7-850/3+1 S
Lightning protection zone		LPZ 0-1, LPZ 1-2, LPZ 2-3
Housing material		Polyamid PA6, UL94 V-0
Degree of protection		IP20
Operating temperature	θ	-40 ÷ 70 °C
Humidity range	RH	5 ÷ 95 %
Minimum cross-section of connected Cu conductors accord. to HD 60364-5-53:2022 (doesn't apply to "V" connection) for T1	S	6 mm² (L, N) 16 mm² (PE, PEN)
Minimum cross-section of connected Cu conductors accord. to HD 60364-5-53:2022 (doesn't apply to "V" connection) for T2	S	2.5 mm ² (L, N) 6 mm ² (PE, PEN)
Clamp fastening range (solid conductor)		$1.5 \div 25 \text{ mm}^2$
Clamp fastening range (stranded conductor)		$1.5 \div 16 \text{ mm}^2$
Tightening moment		3 Nm
Installation		On DIN rail 35 mm
Modular width		10 TE
Operating position		Any
Product placement environment		Internal
Signalling at the device		Optic
Importance of local signaling		OK – clear target FAULT – red target
Remote signalling		Yes
Potential free signal contact (S) (recommended cross-section of remote monitoring max. 1 mm ²)		AC: 250 V / 1.5 A, DC: 250 V / 0.1 A
Modular design		No
Lifetime		> 100 000 h
Designed according to standards		
Requirements and test methods for SPDs connected to low-voltage power systems		IEC 61643-11:2011
Safety of Flammability of Plastic Materials		UL 94
Application standards		
Protection against lightning		IEC 62305:2010
Selection and erection of electrical equipment – Switchgear and controlgear		HD 60364-5-53:2022
Selection and epication principles for SPDs connected to low-voltage power systems		CLC/TS 61643-12:2009
		020/10 01043 12:2003
Ordering, packaging and additional data		4 000 1
Mass	m	1.283 kg
Mass (including the packaging)	m	1.332 kg
Packaging dimensions (H x W x D)		70 x 228 x 95 mm
Packaging value	V	1.52 dm ³
		EG000021
ETIM class		EC001457
Customs tariff no.		85363010
EAN code		8590681169681
Art. number		10 622

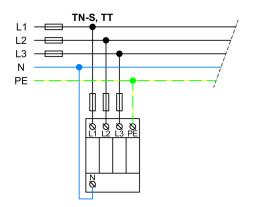


The link in the QR code leads to the online presentation of the **HLSA7-850/3+1 S**. There, in addition to the always up-to-date data sheet, you will also find all diagrams and drawings, declarations of conformity, or 2D or 3D models and other necessary materials. For more information, visit **www.hakel.com**





Application wiring diagram (installation)



Internal diagram

